VT884

3U MicroTCA Chassis, 12 AMCs Mid-size, 40G



Key Features

- Twelve mid-size single module AMC slots (option for double-width modules)
- Dual MicroTCA Carrier Hub (MCH)
- PinoutPlus™ support, 2nd tongue on all AMC slots
- Front to back cooling
- Up to 85W per AMC slot
- AMC.1, AMC.2, and AMC.3 compliant
- TCLKA, TCLKB, TCLKC, TCLKD and FCLKA with advanced redundancy capability
- Redundant 2+1 power supply
- JSM Support

Benefits

- Vast performance density with dual 40G across 12 slots in a 3U chassis
- High bandwidth local interconnects via innovative PinoutPlus™
- Redundant, hot-swappable power
- Full system supply from industry leader
- AS9100 and ISO9001 certified company





VT884

The VT884 is a 3U MTCA chassis that provides twelve mid-size AMC slots that can accept any AMC.1 (Ports 4 to 11), AMC.2 (Ports 0 and 1) and AMC.3 (Ports 2 and 3 are routed to adjacent slots). It provides FCLKA, TCLKA, TCLKB, TCLKC and TCLKD to each slot with clock redundancy between the two MCH modules. The Chassis has 40GbE capabilities.

With dual MCH installed the VT884 routes dual 40G to each slot on Ports 4-7 and 8-11. The module provides Private lanes on the PinoutPlus™ on tongue 2, providing 16 lanes of high-bandwidth point-to-point connectivity. The use of the tongue 2 connector complies with the AMC.0 specification.

The power supplies, air filter and fan trays are all hot swappable.

Power Supplies

The VT884 can have up to three 1100W power supplies. The input voltage is from 110-240V AC (frequency from 47-63 Hz).

Cooling and Temperature Sensors

The VT884 has intelligent cooling units with redundant fans. The cooling airflow is from front to back. The removable air filter has a switch to detect its presence and can be monitored for when it needs to be replaced.

Numerous temperature sensors monitor the intake and the outtake air temperature throughout the unit.

Telco Alarm

The VT884 is fitted with a Telco alarm that constantly monitors the chassis for any anomalies and alerts the user by LED indication on the Front Panel. It has its own dedicated slot and can be directly accessed via a Micro DB-9 connector.

FRU Information and Carrier Locator

The VT884 has FRU information and a Carrier Locator. The Carrier Locator is assigned by easily accessible mechanical dip switches. The MCH reads the Locator via its private I2C bus.

Scorpionware[™] Software

VadaTech's Scorpionware software can be used to access information about the current state of the Shelf or the Carrier, obtain information such as the FRU population, or monitor alarms, power management, current sensor values, and the overall health of the Shelf. The software GUI is very powerful, providing a Virtual Carrier and FRU construct for a simple, effective interface.



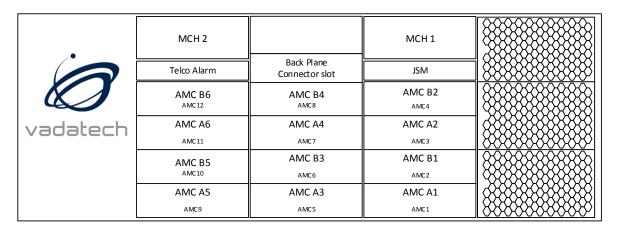
Figure 1: VT884 Front View



Figure 2: VT884 Rear View

Chassis Configuration

Front View



Rear View

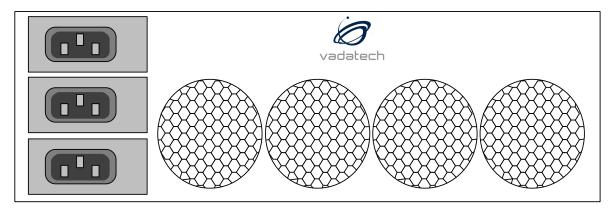


Figure 3: VT884 Chassis Layout

Air Flow

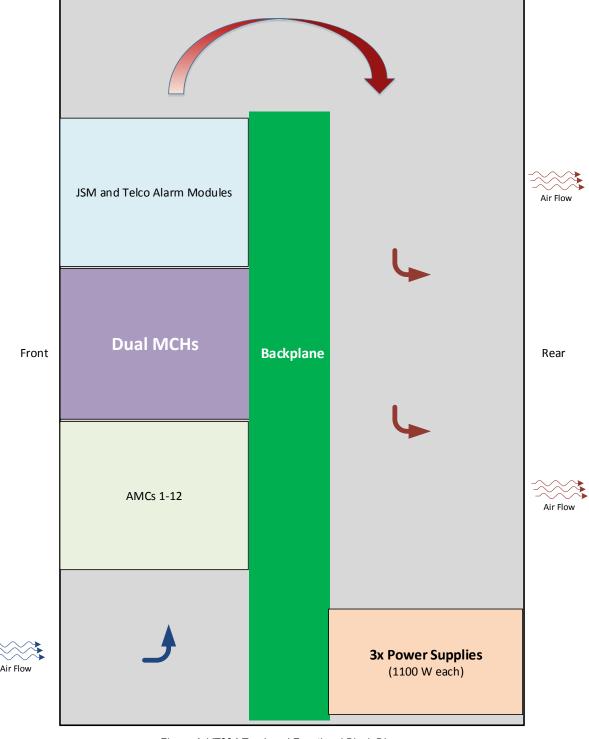


Figure 4: VT884 Top Level Functional Block Diagram

Backplane Connections

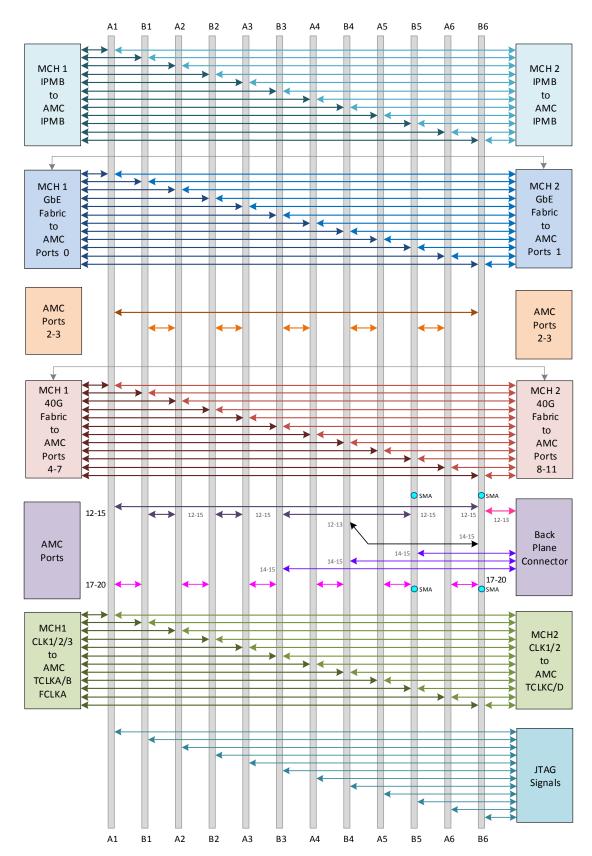


Figure 5: Backplane Connections on Primary AMC Connector

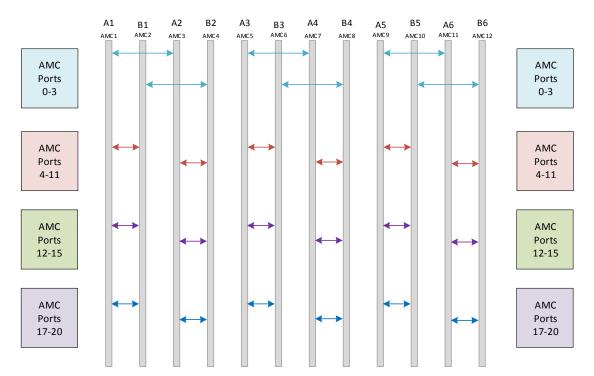


Figure 6: Backplane Connections on Secondary Connector (Tongue 2

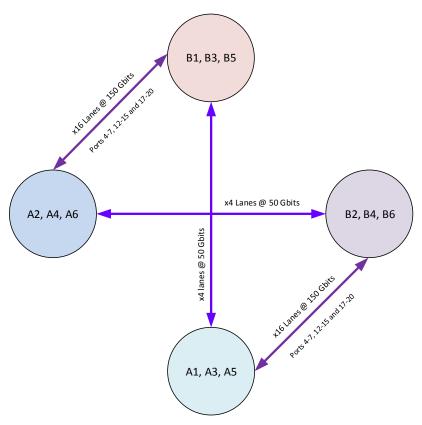


Figure 7: Backplane Speed on Secondary Connectors (Tongue 2)

Specifications

Architecture			
Physical	Dimensions	Height: 3U	
		Width: 19"	
		Depth: 23.6"	
Туре	MTCA Shelf	12 AMC.0 Mid-size Slots	
Standards			
MTCA	Туре	PICMG MicroTCA.0	
AMC	Туре	AMC.0, AMC.1, AMC.2, AMC.3 and AMC.4	
Module Management	IPMI	IPMI v2.0	
Configuration			
Power	VT884	1100W per supply (up to three)	
		110-240V AC with frequency from 47-63 Hz or DC -36V to -75V	
Environmental	Temperature	See Ordering Options	
		Storage Temperature: –40° to +90°C	
	Vibration	0.5G RMS, 20-20,000 Hz random (Operating): 6G RMS (non-operating)	
		30G on each axis	
	Relative Humidity	5 to 95% non-condensing	
Other			
MTBF	MIL Hand book 217-F@ TBD hrs		
Certifications	Designed to meet FCC, CE and UL certifications, where applicable		
Standards	VadaTech is certified to both the ISO9001:2000 and AS9100B:2004 standards		
Warranty	One (1) year, see <u>VadaTech Terms and Conditions</u>		

INTEGRATION SERVICES AND APPLICATION-READY PLATFORMS

VadaTech has a full ecosystem of OpenVPX, ATCA and MTCA products including chassis platforms, shelf managers, AMC modules, Switch and Payload Boards, Rear Transition Modules (RTMs), Power Modules, and more. The company also offers integration services as well as preconfigured Application-Ready Platforms. Please contact VadaTech Sales for more information.

Ordering Options

VT884 - ABC-000-00J

A = Power Supply	
1 = Single (1100W, AC) 2 = Dual Supply (1100W, in 1+1 redundant, AC) 3 = Dual Supply (2200W, non-redundant, AC) 4 = Triple Supply (2200W, 2+1 redundant, AC) 5 = Single (1100W, DC -36V to -75V) 6 = Dual Supply (1100W, in 1+1 redundant, DC) 7 = Dual Supply (2200W, non-redundant, DC) 8 = Triple Supply (2200W, 2+1 redundant, DC)	
B = Second Tongue	
0 = No Second Tongue 1 = Second Tongue	
C = JSM	J = Temperature Range and Coating
0 = No JSM 1 = JSM	0 = Commercial, No coating 1 = Commercial, Humiseal 1A33 Polyurethane 2 = Commercial, Humiseal 1B31 Acrylic 3 = Industrial, no coating 4 = Industrial, Humiseal 1A33 Polyurethane 5 = Industrial, Humiseal 1B31 Acrylic 6 = Extended, Humiseal 1A33 Polyurethane 7 = Extended, Humiseal 1B31 Acrylic

Related Products

AMC515



- AMC FPGA carrier for FPGA Mezzanine Card (FMC) per VITA 57
- AMC Ports 4-11 are routed to FPGA (protocols such as PCIe, SRIO, XAUI, etc. are FPGA programmable)
- Xilinx Virtex-7 XC7V2000T in 1925 package

AMC720



- Intel® Xeon™ E3 processor
- Conduction cooled version available
- PCle Gen2 (Gen3 on v2 option) x4 on Ports 4-7 and 8-11 or single PCle x8 on Ports 4-11 (AMC.1)

UTC018



- Double-module, 12 HP height module per AMC.0
- Universal AC input (85V to 265V), 1000W
- Provides power up to 12 AMCs, 2 MCHs and Cooling Units

Contact

VadaTech Corporate Office

198 N. Gibson Road, Henderson, NV 89014 Phone: +1 702 896-3337 | Fax: +1 702 896-0332

Asia Pacific Sales Office

7 Floor, No. 2, Wenhu Street, Neihu District, Taipei 114, Taiwan Phone: +886-2-2627-7655 | Fax: +886-2-2627-7792

VadaTech European Sales Office

VadaTech House, Bulls Copse Road, Southampton, SO40 9LR Phone: +44 2380 016403

info@vadatech.com | www.vadatech.com

Choose VadaTech

We are technology leaders

- First-to-market silicon
- · Constant innovation
- · Open systems expertise

We commit to our customers

- · Partnerships power innovation
- · Collaborative approach
- Mutual success

We deliver complexity

- · Complete signal chain
- · System management
- · Configurable solutions

We manufacture in-house

- · Agile production
- · Accelerated deployment
- · AS9100 accredited





Trademarks and Disclaimer

The VadaTech logo is a registered trademark of VadaTech, Inc.

Other registered trademarks are the property of their respective owners.

AdvancedTCA™ and the AdvancedMC™ logo are trademarks of the PCI Industrial Computers Manufacturers Group. All rights reserved.

Specification subject to change without notice.